LUD-060SxxxBS2

Rev.D

### **Features**

- Dim-to-off with Standby Power ≤ 0.5 W
- Always-On Auxiliary Power: 12Vdc, 200mA
- Thermal Sensing and Protection for LED Module
- Full Power at 70-100% Max Current (Constant Power)
- Flicker-Free
- Push Dimming / DALI Dimmable
- Low Dimming Level to 5%
- Class II, Class 2 & SELV
- Suitable for Built-in Use
- Class P, UL Listed Versions Available (See Note 4)
- 5 Years Warranty



DALI

#### Description

The *LUD-060SxxxBS2* series is a 60W, constant-current, programmable IP20 LED driver with DALI that operates from 90-305Vac input with excellent power factor. Created for dimmable panel lights and linear lights, it provides good dimming accuracy down to 5% output, plus a dim-to-off mode with low standby power. The high efficiency of these drivers and slim metal case enable them to run cooler, significantly improving reliability and extending product life. To ensure trouble-free operation, protection is provided against output over voltage, short circuit, and over temperature of both the driver and the external LED array.

#### Models

Output Current	Full-Power Current	ent Output Voltage		Max. Output	Typical Efficiency	Typ Power		Model Number <sup>(3)(4)</sup>
Range(mA)	Range (mA) <sup>(1)</sup>	Current (mA)	Range(Vdc)	Power(W)	(2)	120Vac	220Vac	
19.3-550	385-550	530	31-156	60	90%	0.99	0.96	LUD-060S055BS2
27.3-780	546-780	700	22-110	60	90%	0.99	0.96	LUD-060S078BS2 <sup>(5)</sup>
38.5-1100	770-1100	1050	16-78	60	90%	0.99	0.96	LUD-060S110BS2 <sup>(5)</sup>
52.5-1500	1050-1500	1400	12-57	60	89%	0.99	0.96	LUD-060S150BS2 <sup>(6)</sup>
73.5-2100	1470-2100	2100	8-40	60	89%	0.99	0.96	LUD-060S210BS2 <sup>(6)</sup>

Notes: (1) Output current range with constant power at 60W.

(2) Measured at a 220Vac input with 70% maximum output current and 100% maximum output voltage.

(3) Certified input voltage range: UL, FCC 100-277Vac or 127-300Vdc; otherwise 100-240Vac or 127-250Vdc (except KS).

(4) For UL Listed Class P models add suffix -00C0 (certified input voltage range: 120-277Vac or 127-250Vdc).

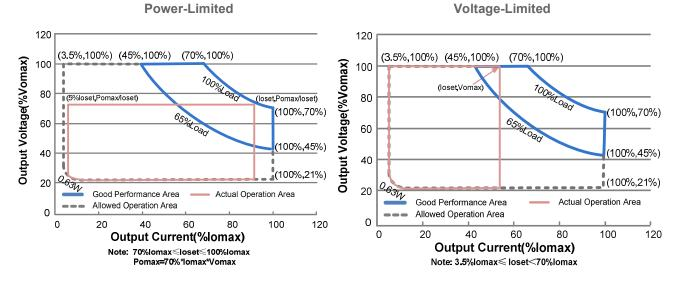
(5) SELV output.

(6) Class 2 & SELV output.

LUD-060SxxxBS2

Rev.D

### **I-V Operating Curve**



### **Input Specifications**

Parameter	Min.	Тур.	Max.	Notes	
Input AC Voltage	90 Vac	-	305 Vac		
Input DC Voltage	127 Vdc	-	300 Vdc		
Input Frequency	47 Hz	-	63 Hz		
	-	-	0.75 MIU	UL 8750; 277Vac/ 60Hz	
Leakage Current	-	-	0.70 mA	IEC 60598-1; 240Vac/ 60Hz	
	-	-	0.8 A	Measured at 100% load and 100 Vac input.	
Input AC Current	-	-	0.36 A	Measured at 100% load and 220 Vac input.	
Inrush Current(I <sup>2</sup> t)	-	-	0.94 A <sup>2</sup> s	At 220Vac input, 25°C Cold Start, Duration =0.56 ms, 10%lpk-10%lpk. See Inrush Current Waveform for the details.	
PF	0.90	-	-	At 100 2771/co. 659/ 1009/lood/20 6014/	
THD	-	-	20%	At 100-277Vac, 65%-100%load(39-60W)	

### **Output Specifications**

Parameter	Min.	Тур.	Max.	Notes
Output Current Tolerance	-5%loset	-	5%loset	At 100% load condition
Output Current Setting (loset) Range	7%lomax	-	100%lomax	
Output Current Setting Range with Constant Power	70%Iomax	-	100%lomax	
Total Output Current Ripple (pk-pk)	-	5%lomax	10%Iomax	At 100% load condition,20 MHz BW

2/13

Specifications are subject to changes without notice.

www.inventronics-co.com

Tel: 86-571-56565800

All specifications are typical at 25  $^{\circ}\!\!\mathrm{C}$  unless otherwise stated.

LUD-060SxxxBS2

Rev.D

## **Output Specifications (Continued)**

Parameter	Min.	Тур.	Max.	Notes
Output Current Ripple at < 200 Hz (pk-pk)	-	1%lomax	5%lomax	At 100% load condition. Only this component of ripple is associated with visible flicker.
Startup Overshoot Current	-	-	10%Iomax	At 100% load condition
No Load Output Voltage LUD-060S055BS2 LUD-060S078BS2 LUD-060S110BS2 LUD-060S150BS2 LUD-060S210BS2	- - - -	- - - -	180 V 120 V 90 V 59.5 V 50 V	
Line Regulation	-	-	±0.5%	Measured at 100% load
Load Regulation	-	-	±1.5%	
	-	0.5 s	1.0 s	Measured at 120Vac input, 65%-100%load
Turn-on Delay Time	-	0.3 s	0.5 s	Measured at 220Vac input, 65%-100%load
Temperature Coefficient of loset	-	-	0.02%/°C	Case temperature = 0°C ~Tc max
12V Auxiliary Output Voltage	10.8 V	12 V	13.2 V	
12V Auxiliary Output Source Current	0 mA	-	200 mA	Return terminal is "Return-"

## **General Specifications**

Parameter		Min.	Тур.	Max.	Notes
Efficiency at 120 Va LUD-060S055BS2	c input:				
	lo=385 mA	86.0%	88.0%	-	
	lo=550 mA	85.0%	87.0%	-	
LUD-060S078BS2					
	lo=546 mA	86.0%	88.0%	-	
	lo=780 mA	85.0%	87.0%	-	Measured at 100% load and steady-state
LUD-060S110BS2					temperature in 25°C ambient;
	lo=770 mA	86.0%	88.0%	-	(Efficiency will be about 2.0% lower if
LUD-060S150BS2	lo=1100 mA	84.0%	86.0%	-	measured immediately after startup.)
LOD-0003130D32	lo=1050 mA	85.0%	87.0%		
	lo=1500 mA	84.0%		-	
LUD-060S210BS2	10-1500 MA	04.0%	86.0%	-	
	lo=1470 mA	85.0%	87.0%	-	
	lo=2100 mA	83.0%	85.0%	-	

LUD-060SxxxBS2

Rev.D

## **General Specifications (Continued)**

Paramet	er	Min.	Тур.	Max.	Notes
Efficiency at 220 Va LUD-060S055BS2	c input:				
LUD-060S078BS2	lo=385 mA lo=550 mA	88.0% 87.0%	90.0% 89.0%	-	
LUD-060S110BS2	lo=546 mA lo=780 mA	88.0% 87.0%	90.0% 89.0%	-	Measured at 100% load and steady-state temperature in 25°C ambient;
	lo=770 mA lo=1100 mA	88.0% 86.0%	90.0% 88.0%	-	(Efficiency will be about 2.0% lower if measured immediately after startup.)
LUD-060S150BS2	lo=1050 mA lo=1500 mA	87.0% 86.0%	89.0% 88.0%	-	
LUD-060S210BS2	lo=1470 mA lo=2100 mA	87.0% 85.0%	89.0% 87.0%		
Efficiency at 277 Va LUD-060S055BS2					
LUD-060S078BS2	lo=385 mA lo=550 mA	88.0% 87.0%	90.0% 88.5%	-	
LUD-060S110BS2	lo=546 mA lo=780 mA	88.0% 87.0%	90.0% 89.0%	-	Measured at 100% load and steady-state temperature in 25°C ambient;
LUD-060S150BS2	lo=770 mA lo=1100 mA	88.0% 86.0%	90.0% 88.0%	-	(Efficiency will be about 2.0% lower if measured immediately after startup.)
	lo=1050 mA lo=1500 mA	87.0% 86.0%	89.0% 88.0%	-	
LUD-060S210BS2	lo=1470 mA lo=2100 mA	87.0% 85.0%	89.0% 87.0%		
Standby Power		-	-	0.5 W	Measured at 230Vac/50Hz; Dimming off
MTBF		-	220,000 Hours	-	Measured at 220Vac input, 80%Load and 25°C ambient temperature (MIL-HDBK-
Lifetime		-	107,000 Hours	-	Measured at 120Vac input, 80%Load and 60°C case temperature; See lifetime vs. Tc curve for the details
Operating Case Ten for Safety Tc_s	nperature	-30°C	-	+85°C	
Operating Case Temperature for Warranty Tc_w		-30°C	-	+70°C	Case temperature for 5 years warranty. Humidity: 10% RH to 90% RH. No condensation
Storage Temperatur	re	-30°C	-	+85°C	Humidity: 5% RH to 90% RH. No condensation
	es (L × W × H) rs (L × W × H)	14.88 × 1.18 × 0.83 378 × 30 × 21			
Net Weight		-	370 g	-	

4/13

LUD-060SxxxBS2

Rev.D

## **Dimming Specifications**

Parameter	Min.	Тур.	Max.	Notes
DA/P, DA/P High Level	9.5V	16V	22.5V	
DA/P, DA/P Low Level	-6.5V	0V	6.5V	
DA/P, DA/P Current	0mA	-	2mA	
	5%loset	-	loset	70%Iomax ≤ loset ≤ 100%Iomax
Dimming Output Range	3.5%lomax	-	loset	3.5%Iomax ≤ loset < 70%Iomax

## **Safety & EMC Compliance**

Safety Category	Standard
UL/CUL	UL 8750,UL1310,CAN/CSA-C22.2 No. 250.13,CAN/CSA-C22.2 No. 223-M91
ENEC & CE	EN 61347-1 <sup>(1)</sup> , EN 61347-2-13
СВ	IEC 61347-1, IEC 61347-2-13
KS	KS C 7655
Performance	Standard
ENEC	EN IEC 62384
EMI Standards	Notes
EN IEC 55015 <sup>(2)</sup>	Conducted emission Test & Radiated emission Test
EN IEC 61000-3-2	Harmonic current emissions Class C
EN IEC 61000-3-3	Voltage Fluctuations & Flicker
	ANSI C63.4 Class B
FCC Part 15 <sup>(2)</sup>	This device complies with Part 15 of the FCC Rules. Operation is subject to the following two conditions: [1] this device may not cause harmful interference, and [2] this device must accept any interference received, including interference that may cause undesired operation.
EMS Standards	Notes
EN 61000-4-2	Electrostatic Discharge(ESD): 8 kV air discharge, 4 kV contact discharge
EN 61000-4-3	Radio-Frequency Electromagnetic Field Susceptibility Test-RS
EN 61000-4-4	Electrical Fast Transient/Burst-EFT
EN 61000-4-5	Surge Immunity Test: AC Power Line: line to line 1 kV
EN 61000-4-6	Conducted Radio Frequency Disturbances Test-CS
EN 61000-4-8	Power Frequency Magnetic Field Test

Specifications are subject to changes without notice. Tel: 86-571-56565800

www.inventronics-co.com

LUD-060SxxxBS2

## Safety & EMC Compliance (Continued)

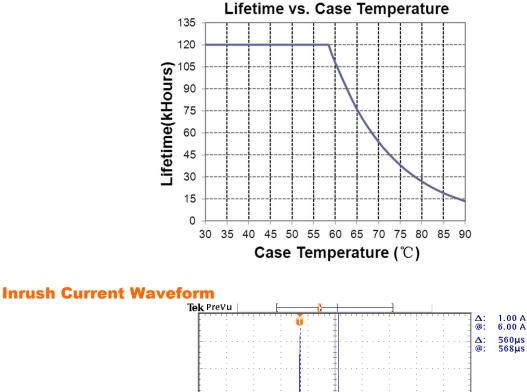
EMS Standards	Notes
EN 61000-4-11	Voltage Dips
EN 61547	Electromagnetic Immunity Requirements Applies to Lighting Equipment
DALI Standards	Notes
DALI	IEC62386-101,102 & part of 207 <sup>(3)</sup>

Notes: (1) This product meets all requirements for EN 61347-1, Annex O (Double insulation). When the driver is energized, the allowed leakage current is perceptible but harmless.

(2) This LED driver meets the EMI specifications above, but EMI performance of a luminaire that contains it depends also on the other devices connected to the driver and on the fixture itself.

(3) Optional Commands Implemented: 242 (query short circuit), 243 (query open circuit).

## Lifetime vs. Case Temperature



Ch1 25.0 A Ω% M 400μs A Ch1 J 41.0 A

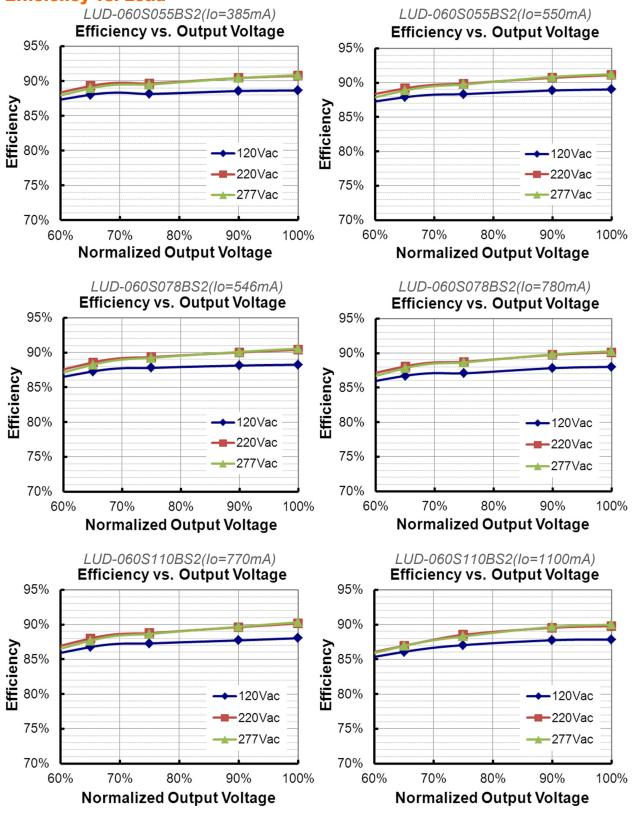
## 6/13

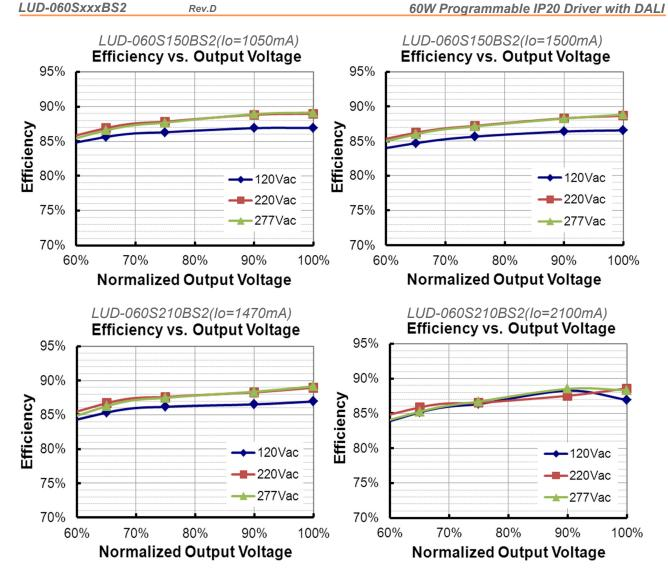
Specifications are subject to changes without notice.

LUD-060SxxxBS2

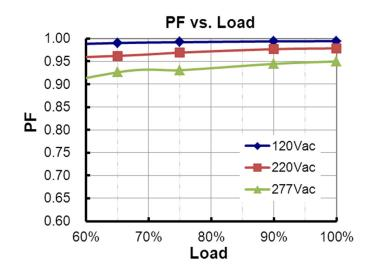
Rev.D

#### **Efficiency vs. Load**









www.inventronics-co.com

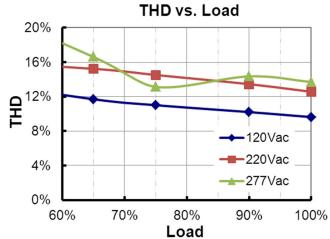
8/13

All specifications are typical at 25 °C unless otherwise stated.

LUD-060SxxxBS2

Rev.D

## **Total Harmonic Distortion**



### **Protection Functions**

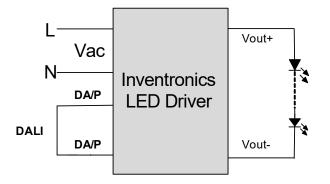
Parameter		Min.	Тур.	Max.	Notes	
Over Voltage Pro	tection	Limits output voltage at no load and in case the normal voltage limit fails.				
Short Circuit Prote	ection	Auto Recovery. No damage will occur when any output is short circuited. The out shall return to normal when the fault condition is removed.				
Over Temperature	e Protection	Decreases output current. Returning to normal after over temperature is removed.				
R1		-	7.81kOhm	-	When R_NTC falls below R1, External Thermal Protection is triggered, reducing output current until R2 is reached.	
External Thermal	R2	-	4.16 kOhm	-	When R_NTC is less than R2, output current is reduced to the programmed "Protection Current Floor."	
Protection NTC	Protection Current Floor	10%loset	60%loset	100%loset	10%loset > lomin (default setting is 60%)	
		Iomin	60%loset	100%loset	10%loset ≤ lomin (default setting is 60%)	

### Dimming

### • DALI Dimming

www.inventronics-co.com

The recommended implementation of the dimming control is provided below.

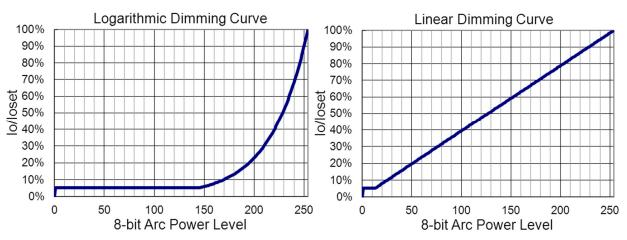


9/13

## inventronics LUD-060SxxxBS2

Rev.D

#### 60W Programmable IP20 Driver with DALI



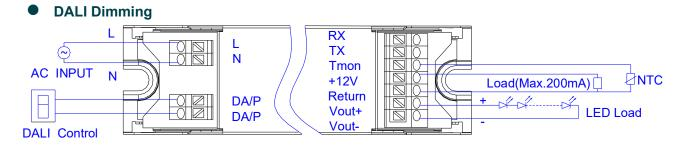
Implementation: DALI Dimming

Push Dimming							
Parameter	Min.	Тур.	Max.	Notes			
Operated Input Voltage Range	90 V	-	264 V				
Dimension Output Denne	5%loset	-	loset 70%lomax ≤ loset ≤ 100%lomax				
Dimming Output Range	3.5%lomax	-	loset	3.5%Iomax ≤ loset < 70%Iomax			
Short push	0.1 s	-	0.6 s	Switch the device on or off			
Long push	0.6 s	-	3.6 s	Dim the device up or down 1% every 32ms(Default)			
Long push	0.6 s	-	6.6 s	Dim the device up or down 1% every 64ms			
Long push	10 s	-	-	All devices will be synchronized to the same status 100%			
Long push	20 s	-	-	Change the fading time between 3s and 6s			

Notes:

- 1. Automatically identify DALI mode or push dimming mode, push dimming and DALI function can't be used at the same time.
- 2. The device has a memory function. This is used, among other things, for storing the last dimming value in the event of interruptions in the power supply. When power returns, the LED is automatically restored to its previous operating state and dimmed to the last value.

## **Wire Connection Diagram**

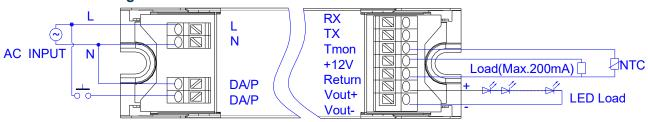


Specifications are subject to changes without notice.

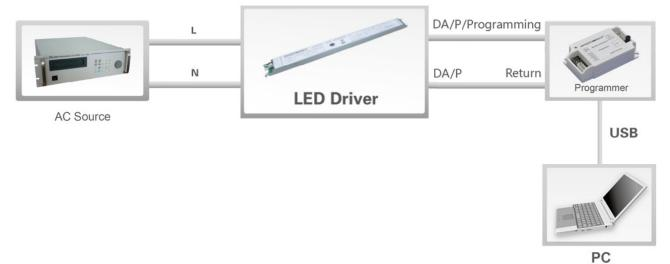
LUD-060SxxxBS2

Rev.D

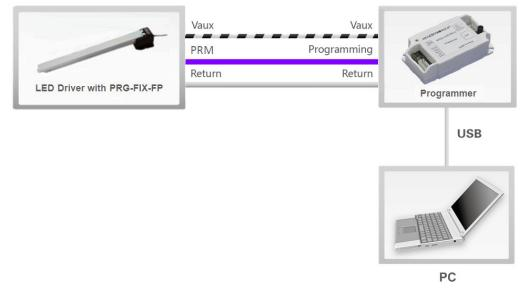
#### • Push Dimming



### **Programming Connection Diagram**



Note: The driver needs to be powered on during the programming process in this way.



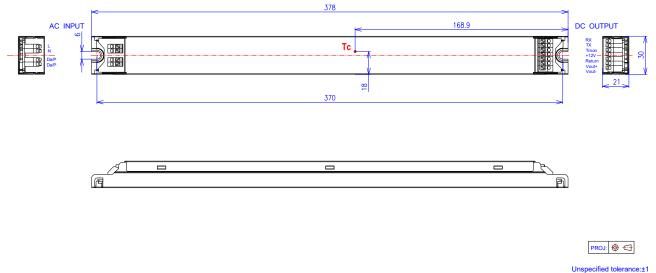
**Note:** The driver does not need to be powered on but needs a programming fixture during the programming process in this way.

		11 / 13	
Specifications are subject to chai	nges without notice.	All specifications are t	ypical at 25 °C unless otherwise stated.
www.inventronics-co.com	Tel: 86-571-56565800	Fax: 86-571-86601139	Sales@inventronicsglobal.com

LUD-060SxxxBS2

Please refer to <u>PRG-FIX-FP</u> (Programming Fixture) and <u>PRG-MUL2</u> (Programmer) datasheets for details.

### **Mechanical Outline**



### **RoHS Compliance**

Our products comply with reference to RoHS Directive (EU) 2015/863 amending 2011/65/EU, calling for the elimination of lead and other hazardous substances from electronic products.

www.inventronics-co.com

Rev.D

LUD-060SxxxBS2

Rev.D

## **Revision History**

Change	Rev.	Description of Change		
Date		Item	From	То
2016-05-06	А	Datasheet Release	/	/
2016-10-24	В	Programming Connection Diagram	/	Updated
		Mechanical Outline-Tc	/	Corrected
2019-01-31	С	Safety certification logo	/	Updated
		PSE certificate	/	Added
		Features	DALI Dimming Control and Push Dimming Function	Push Dimming / DALI Dimmable
		Features	Class II, Class 2 & SELV	Updated
		Features	Class P, UL Listed Versions Available (See Note 4)	Added
		Features	5 Years Warranty	Added
		Notes of Models	(2) Certified input voltage range: UL, FCC 100-277Vac or 127- 300Vdc; otherwise 100- 240Vac or 127-250Vdc.	<ul> <li>(2) Certified input</li> <li>voltage range: UL, FCC</li> <li>100-277Vac or 127-</li> <li>300Vdc; otherwise 100-</li> <li>240Vac or 127-250Vdc</li> <li>(except PSE and KS).</li> </ul>
		Notes of Models	(4) For UL Listed Class P models add suffix - 00C0 (certified input voltage range: 120- 277Vac or 127- 250Vdc).	Added
		Note of Operating Case Temperature for Warranty Tc_w	/	Updated
		Note of Storage Temperature	/	Updated
		Standards Compliance	/	Updated
		Link in the datasheet	/	Updated
2024-12-12	D	Format	/	Updated
		Product Photograph	/	Updated
		TUV/PSE logo	/	Deleted
		Input Specifications	/	Updated
		Safety &EMC Compliance	/	Updated
		RoHS Compliance	/	Updated